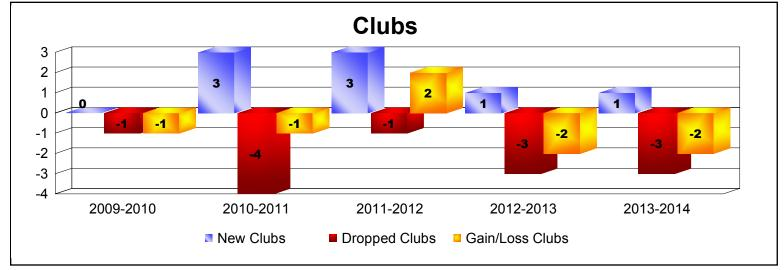
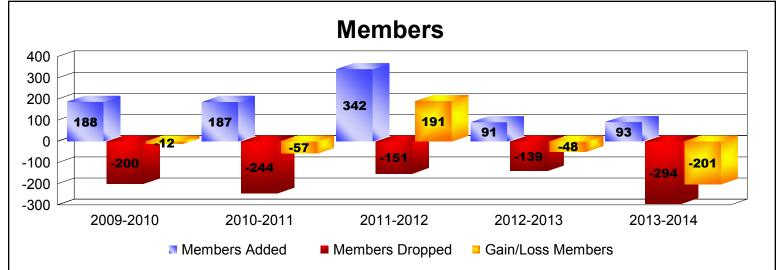
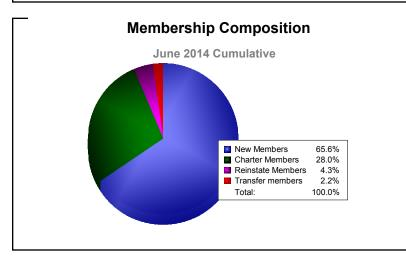
District F 3

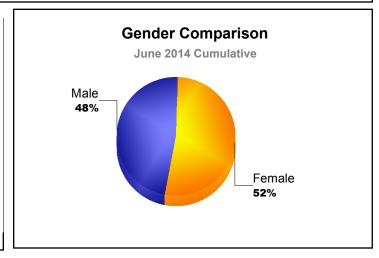
As of June 2014 Cumulative

Year	New Clubs	Dropped Clubs	Gain/ Loss Clubs	New Members	Charter Members	Reinstate Members	Transfer Members	Total Member Added	Total Members Dropped	Gain/ Loss Members
2009-2010	0	-1	-1	111	4	70	3	188	-200	-12
2010-2011	3	-4	-1	92	62	24	9	187	-244	-57
2011-2012	3	-1	2	94	228	16	4	342	-151	191
2012-2013	1	-3	-2	55	31	3	2	91	-139	-48
2013-2014	1	-3	-2	61	26	4	2	93	-294	-201
Average	2	-2	-1	83	70	23	4	180	-206	-25









MBR0065 Page 1 of 1 9/2/2014 12:29:08PM